



## Welcome to something Well Different

We're delighted that The Porter Building is the first office building in the UK to be awarded WELL Core & Shell Certification through the International WELL Building Institute™.

The Porter Building, Slough, has been designed and built to offer qualitative characteristics to benefit body and mind.

Shared amenity space is located on the ground and 5th floor offering places to play, relax and interact with others. Greater ceiling heights increase air flow and natural light and enhanced stair design, cycle parking and related facilities encourage physical activities throughout the

working day.

"In five years every new office will be seeking a WELL certification"

Why? Simply because a wellbeing workplace creates happy, healthy and focused people that are good for businesses - they

are more productive, enthusiastic and loyal to their employer (they take fewer sick days too).


Wellness at work is not a fad. That's what some previously thought about sustainability which is now wholly mainstream. We think the same about wellbeing: In five years every building will be seeking a WELL Certification, just as today you can't build an office without a good BREEAM score.


We're certain it will be the first of many as other developers realise the importance of the physical and mental health of people in the workplace.

















The Porter Building reception experience



Double-height, ground floor lift lobby










All office floors offer an abundance of natural light. The floor-to-ceiling glazing on all four aspects, coupled with the full-height central atrium, means that you are never more than 9 metres away from a window.





Showers, changing rooms, drying space and lockers – the perfect accompaniment to the 100 x secure cycle spaces.





100 x secure car parking spaces, including 10 x electrical charging points.









































High quality design and architectural details throughout the building

## NOW FOR SOMETHING WELL DIFFERENT

The Porter Building has been WELL certified 'Gold'.





61%

IMPROVED AIR QUALITY ENHANCES INDIVIDUAL COGNITIVE FUNCTION BY UP TO 61%.

The Porter Building is served by 100% fresh air where possible, with central systems designed to meet best-practice standards for ventilation and filtration.

Materials used throughout the space have been specially selected to meet strict requirements, minimise sources of indoor air pollution, and enhance occupier health.

During construction, best-practice pollution management has been implemented to deliver optimal air quality throughout the space.

Source: Harvard T.H. Chan School of Public Health, 2016



14%

BY DRINKING ENOUGH WATER EVERY DAY, PEOPLE SEE A 14% INCREASE IN PRODUCTIVITY AT WORK AND AT HOME.

Drinking water is passed through a specialist triple filter treatment system – including innovative Ultraviolet Germicidal Irradiation (UVGI) technology – to deliver top quality drinking water at The Porter Building.



78%

78% OF EMPLOYEES FEEL MORE ENERGISED AFTER OPTING FOR NUTRIENT-RICH SNACKS OVER HIGH-SUGAR ALTERNATIVES, WHILST PERFORMING UP TO 45% MORE PRODUCTIVELY.

A variety of healthy food and drink choices will be available from restaurant and café facilities, accessible from both the main reception and at street level.

Reading materials, such as magazines and cookbooks, are provided to all occupiers to enable healthier food choices.

Source: CBRE and the University of Twente, 2017



18%

OPTIMAL LIGHTING IMPROVES
PERCEIVED EMPLOYEE PERFORMANCE
BY 18%, AND DELIVERS AN OBJECTIVE
IMPROVEMENT OF 12%.

Natural light is maximised throughout
The Porter Building, through floor-to-ceiling glazing
and an impressive 5-storey glass atrium core
in excess of 1,600 sq ft, ensuring that occupiers
are never more than 9 metres from a window.

Installed lighting systems have been designed to best-practice standards for glare control to maximise occupier visual comfort.

Source: CBRE and the University of Twente, 2017



71%

71% OF EMPLOYEES FEEL
HEALTHIER IN OFFICES WHICH
FACILITATE INCREASED MOVEMENT,
AND PERFORM ON AVERAGE
12% MORE PRODUCTIVELY.

Open, welcoming stairs have been integrated throughout The Porter Building to increase movement by occupiers.

100 x cycle racks, showers, and changing facilities are provided for both occupiers and visitors.

Source: Harvard T.H. Chan School of Public Health, 2016



Source: University of East London, 2013

66%

DISTRACTING NOISE CAN RESULT IN A 66% REDUCTION IN STAFF PERFORMANCE.

The Porter Building has been designed to achieve best-in-class acoustic and thermal performance requirements to deliver a quality working environment for maximum occupier comfort.

The building delivers flexible space where occupiers have the ability to add detail-focused quiet space and more collaborative break out environments.

Source: World Green Building Council, 2016



30%

EMPLOYEES PERFORM UP TO 30% MORE PRODUCTIVELY WHEN IN AN OFFICE ENVIRONMENT THAT SUPPORTS MINDFULNESS.

The Porter Building integrates a variety of mindful design features, including triple-height glazing, a central glass atrium, and several biophilic elements.

A communal breakout space and terrace features a variety of planting, which provides a visual connection to the surrounding countryside.

Quality views are provided throughout all occupier spaces.

Several mature trees to the site exterior will provide a much-needed natural intervention in an otherwise urban environment.

Source: CBRE and the University of Twente, 2017

25

## **Building Details**



WELL Certification: 'Gold'



Wired Score: 'Platinum'



EPC: 'B' BREEAM: 'Very Good'



Concierge service



Café / restaurants accessed from reception



Communal roof terrace



100 x secure car parking spaces including 10 x electrical charging points



100 x secure bicycle spaces



9 x showers, changing rooms, drying space and lockers



Ready-to-go, super fast WiFi



Light-filled central atrium



Open and welcoming stairs

### Accommodation

The Porter Building's floors have been designed to maximise natural light. Floor-to-ceiling glazing on all four aspects, coupled with the central atrium means that you are never further than 9 metres from a window.

#### IPMS3 Schedule

5th floor private occupier clubroom	1,960 sq ft	182 sq m
4th floor offices		LET
3rd floor offices		LET
2nd floor offices		LET
1st floor offices	28,430 sq ft	2,640 sq m
Ground floor café / restaurant (West)		LET
Ground floor café / restaurant (East)		LET
Office total	28,430 sq ft	2,640 sq m



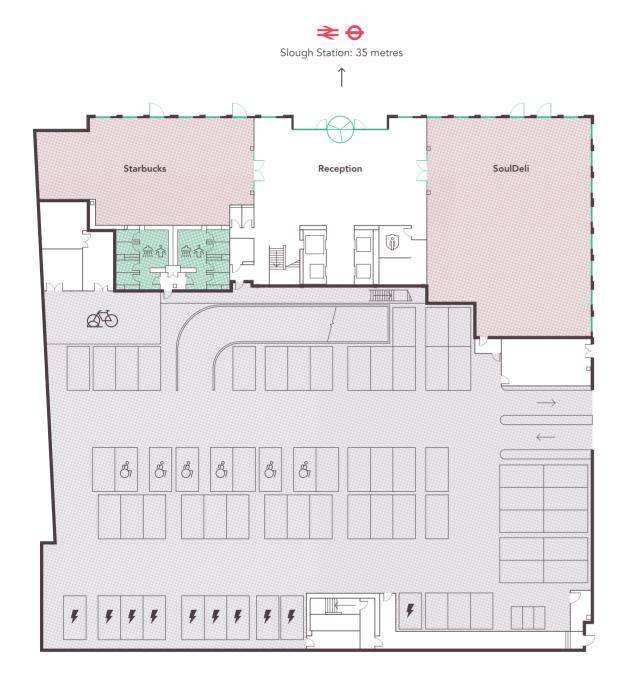
## **Ground Floor**

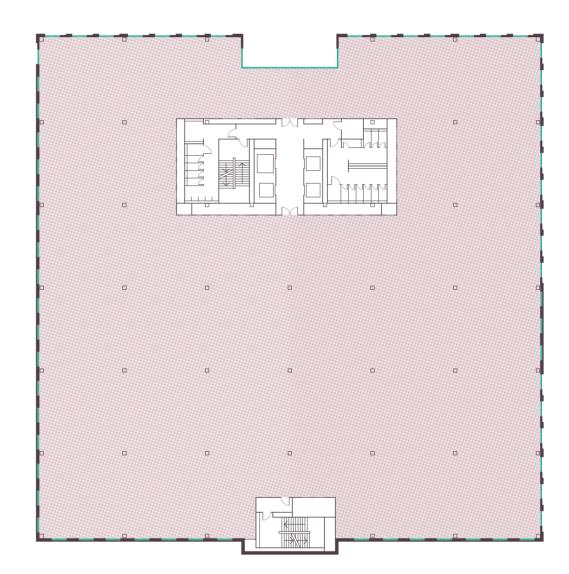
Double-height reception, café / restaurants 100 x car parking spaces, 100 x bicycle parking spaces

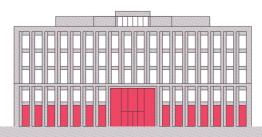


## First Floor

Offices: 28,430 sq ft / 2,640 sq m Floor-to-ceiling height: 3.6m









Plan not to scale. For indicative purposes only.



## Typical Floor

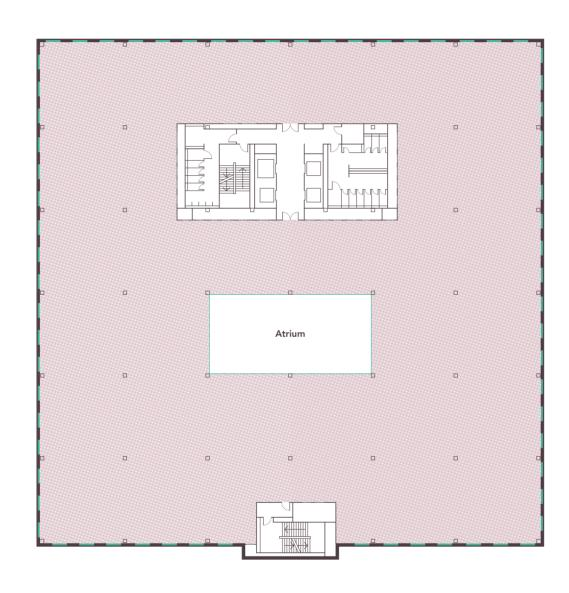
Second floor offices: 27,400 sq ft / 2,545 sq m Third floor offices: 27,400 sq ft / 2,545 sq m Fourth floor offices: 27,395 sq ft / 2,545 sq m Floor-to-ceiling height: 3.6m

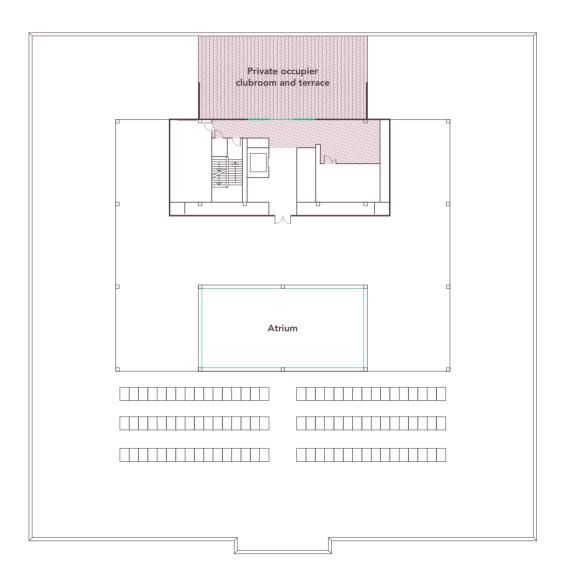


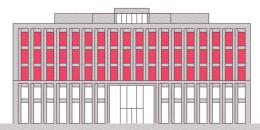


## Fifth Floor

Private occupier clubroom and terrace: 1,960 sq ft / 182 sq m Floor-to-ceiling height: 3.6m










Plan not to scale. For indicative purposes only.

Plan not to scale. For indicative purposes only.



# Slough is the UK's best town to work in. lt's brilliant. Fact.

SLOUGH WAS RECENTLY VOTED THE BEST UK TOWN TO WORK IN VIA A GLASSDOOR SURVEY.



#### MAKE YOURSELF AT HOME

From quintessentially English to cosmopolitan centres, Berkshire provides a vast array of property types in a variety of settings that suit the lifestyle and budgets of modern living.

Averag	e pro	pertv	prices
			0

Apartment	£235,713
Terraced	£332,262
Semi-detached	£410,892
Detached	£823,153

#### Average monthly rent

One bedroom	£809
Two bedroom	£1,084
Three bedroom	£1,326
Four bedroom	£1,603
Five bedroom	£1,699





#### 1ST

Slough is the most productive borough in the UK

## Slough has an annual turnover of £9 billion – one of the strongest economies in

500,000

people live within

a 30 minute car

journey of the

town centre

£9<sub>BN</sub>

the UK

47,000

70%

of Slough

residents are

home owners

(UK average 64%)

people live within a 10 minute walk of the town centre

65%

of Slough's workforce are 'white collar workers'

(UK average 55%)

#### **BUSINESSES – IN A GOOD PLACE**

Slough has an annual turnover of £9 billion, and has one of the strongest economies in the UK.

Thanks to the high concentration of headquarter businesses, it was recently ranked as the most productive borough in the country, ahead of London.

#### Globally recognised

The Thames Valley is the 10th most promising region in Europe for inward investment (and 3rd in the UK), while Slough is 3rd for infrastructure, in FDi Intelligence's 'European Cities & Regions of the Future' report.

#### Educated and enthusiastic

Slough's schools are in the top 10 best performers in the country at GCSE level with 68.1% of students leaving school with a minimum of 5 A\*-C grades.

There are five universities that surround Slough and constantly generate a young, enthusiastic and well educated work force for the town's businesses:

- Imperial College London
- University of West London
- University of Reading
- Brunel University
- Royal Holloway University London

## SLOUGH WHERE THE SKILLED, AMBITIOUS AND MOTIVATED CHOOSE

SLOUGH HAS TOPPED JOBS SITE GLASSDOOR'S LIST FOR EMPLOYEE SATISFACTION, JOBS AND COST OF LIVING.

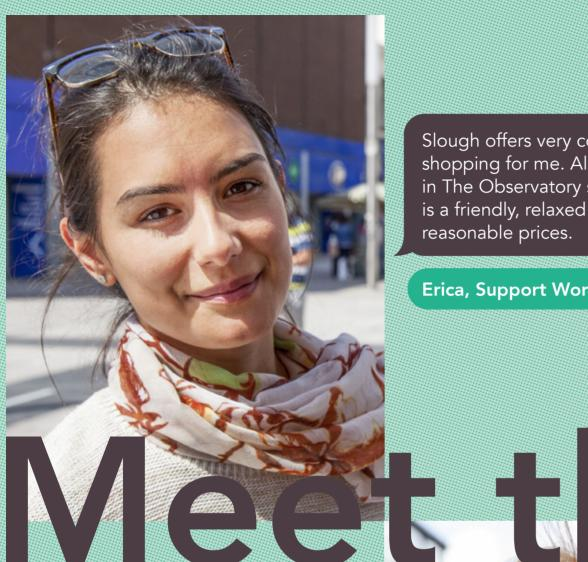
TO LIVE

The UK's M4 corridor remains Britain's global tech backbone, with companies such as Oracle, Cisco and Microsoft all along this route.

Towns and cities around the area offer pleasant environments, above average salaries and a lower cost of living, meaning an increased quality of life for employees.

#### SLOUGH OCCUPIERS INCLUDE

AkzoNobel	FIAT	htc quietly brilliant	SIPSEN Innovation for patient care
(KP)	<u>LeasePlan</u>	MATTEL	McAfee
Œ	Lonza	O <sub>2</sub>	orange
Reckitt Benckiser			



Slough offers very convenient shopping for me. Alexa's Patisserie in The Observatory shopping centre is a friendly, relaxed place with reasonable prices.

Erica, Support Worker

Tasty Touch coffee shop on the High Street is really good. It's an independent shop, and the coffee is better than all the rest in my opinion.

Ladislas, Manager, Talk Talk



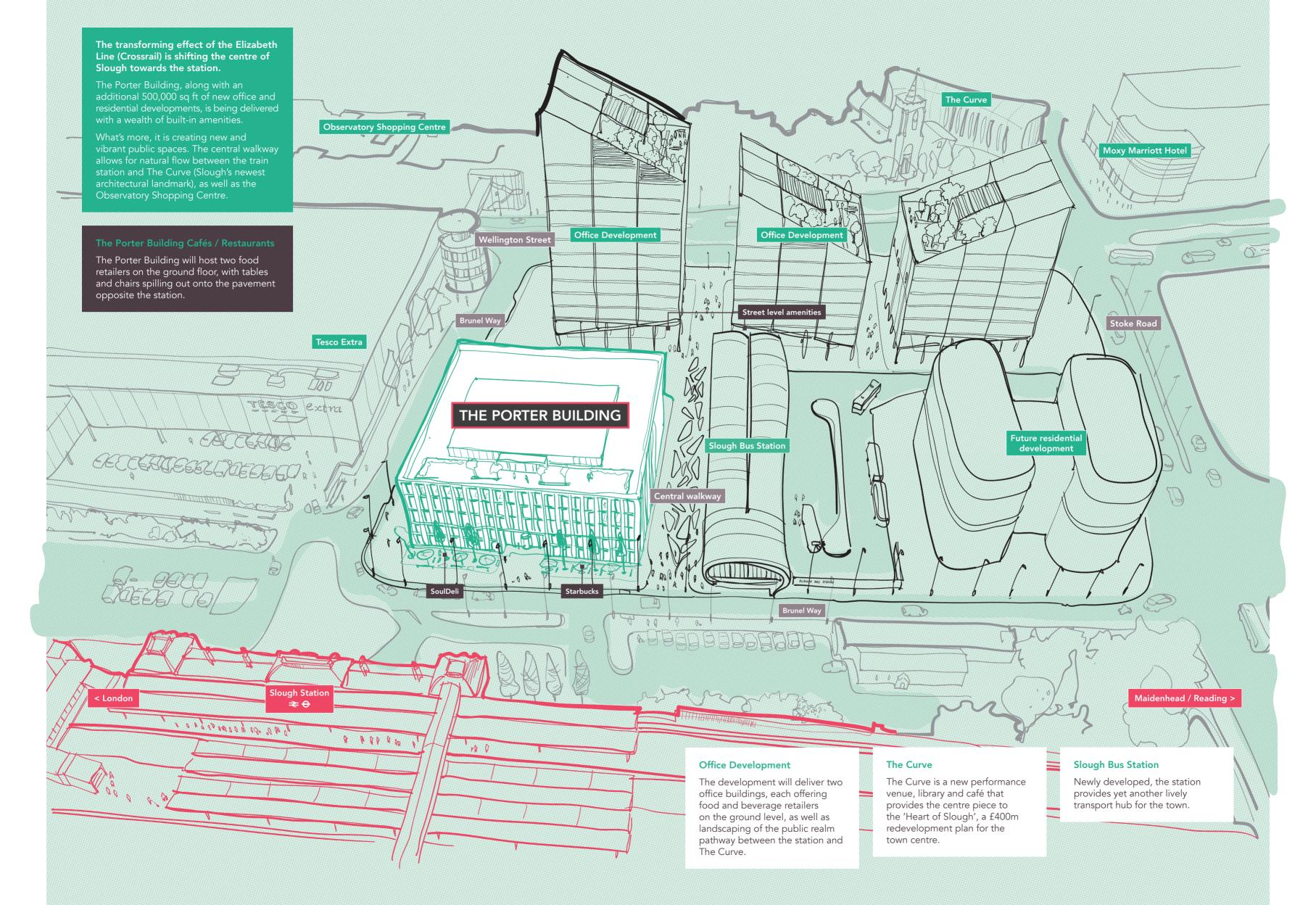
I live close to Slough and like the fact it feels cosmopolitan and eclectic. It also has good transport links as the train goes direct into Paddington, which you can't say about many places.

Stuart, Banker

I have a great hairdressers here in Slough where I have been going for ages. Also round where I live there is a really good sense of community.

Zaharal, Recruitment









## 13 mins

TRAIN JOURNEY FROM PADDINGTON

Up to 14 trains an hour at peak times

ELIZABETH LINE

TRAINS PER HOUR



From 2022

0

## 6 mins

TO JUNCTION 6 OF THE M4

(1 mile



## 17 mins

DRIVE TO HEATHROW AIRPORT

(8 miles)



## 6 mins

DIRECT TRAIN
TO WINDSOR

W

## 41 mins

DIRECT TRAIN TO OXFORD



#### ELIZABETH LINE NATIONAL RAIL **DIRECT SERVICE: 13 MINUTES ₹** ⊕ **₹** 0 0 **₹ SLOUGH** PADDINGTON WEST HAYES & SOUTHALL HANWELL DRAYTON HARLINGTON TOTTENHAM FARRINGDON LIVERPOOL COURT ROAD STREET EALING BROADWAY ACTON MAINLINE WEST EALING READING MAIDENHEAD TAPLOW BURNHAM LANGLEY IVER BOND STREET 39 MINS\* \*Direct time from Slough via the Elizabeth Line (Crossrail) Sources: crossrail.co.uk / nationalrail.co.uk / maps.google.co.uk WINDSOR

# THE LONDON BOROUGH OF SLOUGH

With its fast track to the heart of London, Slough is just as well connected to the capital as many of the city's boroughs.

#### Elizabeth Line (Crossrail, from 2019)

Maidenhead	9 minutes
├ Heathrow Central	17 minutes
Reading	21 minutes
Paddington	28 minutes
Bond Street	32 minutes
ottenham Court Road	34 minutes
arringdon	37 minutes
iverpool Street	39 minutes
Canary Wharf	46 minutes

#### National Rail


National Itali	
Windsor	6 minutes
Maidenhead	7 minutes
Hayes & Harlington	11 minutes
Reading	14 minutes
Paddington	13 minutes
Ealing Broadway	19 minutes
Oxford	41 minutes
Bristol	94 minutes
Birmingham	132 minutes

#### Travel by car

Source: maps.google.co.uk

29 miles
8 miles
1 mile
5 miles
5 miles
10 miles
22 miles
45 miles
97 miles

e: crossrail.co.uk Source: nationalrail.co.uk







Simon Knight simonknight@brayfoxsmith.com +44 (0)7818 012 419

#### Toby Lumsden

tobylumsden@brayfoxsmith.com +44 (0)7796 444 379



Roddy Abram roddy.abram@knightfrank.com +44 (0)7899 001 028

Andy Nixon andy.nixon@knightfrank.com +44 (0)7973 924 947



#### The Porter Building

@theporterbuilding

#### Sat Nav SL1 1XL

THEPORTERBUILDING.COM

The facts contained in this brochure are correct to the best of our knowledge, but (legally) please make sure you don't take our word for it. 2022.



We take all available steps to look after the environment, which is why this brochure is printed on paper from renewable sources.

Siren | +44 20 7478 8300 | sirendesign.co.uk | S013972

